




# DATASHEET Thermal Protector CPK

### Type series P1









#### **Construction and function**

The switchgear of type series P1 is fixed in a positive lock and is self-aligning between the floor of a conductive housing (1) and a PTC cap made from barium titanate (2) which sticks out from a stationary silver contact (6). At the same time, the spring snap-in disc (3) which forms the current transfer element bears the movable contact (4) and discharges the flow of current and self-heating from the bimetallic disc (5). The bimetallic disc (5) is held on the movable contact (4) which sticks out through this without having to be welded or fixed. When the rated switching temperature is reached, the bimetallic disc (5) snaps into its inverted position and pushes the spring snap-in disc (3) downwards. The contact is abruptly opened and the temperature rise of the device to be protected is disrupted. The PTC resistance (2) connected in parallel now sustains the operating voltage and deploys a defined electrical heating output on the bimetallic disc (5) regardless of the ambient temperature and permanently sustains it above its springback temperature so that the switch gear cannot reset. The contact remains open. The Thermal protectors can only cool down again and switch to the original closed state when the external operating voltage is no longer applied and/or disconnection from the mains.



#### Features:

Very compact and flat design	
Quick response sensitivity	featured by the metal housing and small protector mass
Excellent long term performance	due to fine silver contacts. Reproducible switching temperature values due to tempered, electrically and mechanically unstressed bimetallic disc and by use of temperature resistant materials
Instantaneous switching	with always constant contact pressure up to the nominal switching point, resulting in low contact stress
Very short bounce times	< 1 ms
Self regulating PTC- heating resistor	enables rated switching temperatures up to 180 °C, due to a very small overshooting of the temperature effected by RH



Installation height h

Type: Normally closed; does not reset automatically; voltage applied; with connector cables; with a K1 model; without insulation			
Nominal switching temperature (NST) in 5 °C increments		60°C - 180°C	
Tolerance (standard)		+5K	
Reverse switch temperature (RST) below NST (defined RST is possible at the customer's request)	UL VDE	≥ 35 °C ≥ 35 °C	
Installation height	from 4,5 mm		
Diameter		9,0 mm	
Resistance to impregnation *	suitable		
Suitable for installation in protection class		1	
Standard connection	Lead wire	0,25 mm <sup>2</sup> / AWG22	
Available approvals (please state)		IEC; VDE; UL; CSA	
Operating voltage range AC	from 100 V to 250 V		
Rated voltage AC	2:	50V (VDE) 277V (UL)	
Rated current AC $\cos \varphi = 1.0$ /cycles	2,5 A / 1.000		
Rated current AC cos $\varphi$ = 0.6/cycles	1,6 A / 1.000		
Max. switching current AC $\cos \varphi = 1.0$ /cycles	10,0 A / 1.000		
Max. switching current AC $\cos \varphi = 0.6$ /cycles	6,3 A / 1.000		
Total bounce time	< 1 ms		
Contact resistance (according to MIL-STD. R5757)	≤ 50 mΩ		
Vibration resistance at 10 60 Hz		100 m/s <sup>2</sup>	

#### 

from 4,5 mm

## Trade mark — thermik Type / version — PK

NST [ °C ] . Tolerance [ K ] — **125.05** 

Marking example:

#### More varieties of the type series P1:

- P1 voltage applied; without insulation; for clip contact; minimum batch size
- CP1 Pin voltage applied; with connection pins; without insulation
- $\hbox{\bf \cdot} {\it CP1-voltage\ applied; with\ connector\ cables; without\ insulation}$
- $\bullet \textit{SP1} \textit{voltage applied; with connector cables; insulation: Mylar} \bullet \textit{-Nomex} \bullet$
- SP1 600 voltage applied; with connector cables; insulation: Mylar®-Nomex®
- KP1 with connector cables; insulation: Mylar®-Nomex®
- SPK with connector cables; with a K1 model; insulation: Mylar®-Nomex®

www.thermik.de/data/P1 www.thermik.de/data/CP1-Pin www.thermik.de/data/CP1 www.thermik.de/data/SP1 www.thermik.de/data/SP1-600 www.thermik.de/data/KP1 www.thermik.de/data/SPK