




DATASHEET Thermal Protector NK1

Type series K1









Construction and function

The switchgear of type series K1 is fixed in a positive lock and is self-aligning between the floor of a conductive housing (1) and a contact cap which is made of steel (2) and insulated from it, plus an integrated stationary silver contact (6) which closes the housing like a button cell. At the same time, the spring snap-in disc (3) which forms the current transfer element bears the movable contact (4) and discharges the flow of current and self-heating from the bimetallic disc (5) by exercising consistent, steady contact pressure. The bimetallic disc (5) is held on the one movable contact (4) which sticks out through this without having to be welded or fixed. As such, it can continually work (exposed) and only reacts to the ambient temperature in the device to be protected. In addition, between the bimetallic disc (5) and and the spring snap-in disc (3) there is an insert made of insulating material (7) in order, for the function itself, to stop insignificant vibration noises as a result of the oscillating bimetallic disc (5) on the spring snap-in disc (3) in applications with uncontrolled, magnetic effects. When the rated switching temperature is reached, the bimetallic disc (5) snaps into its inverted position and pushes the spring snap-in disc (3) downwards. The contact is abruptly opened and the temperature rise of the device to be protected is disrupted. If the ambient temperature now falls, the bimetallic disc (5) snaps back into its start position when reaching the defined reset temperature and the contact is closed again.



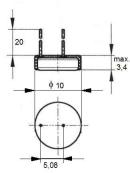


Features:

Specially flat design	to fit closely built-up circuits	
Quick response sensitivity	Featured by small protector mass and the metal-housing	
Excellent long term performance	due to instantaneous switching, fine silver contacts, constant contact resistance and to electrically as well as mechanically unstressed bimetallic disc, reproducible switching temperature values	
Instantaneous switching	with always constant contact pres- sure up to the nominal switching point, resulting in low contact stress	
Very short bounce times	< 1 ms	
Temperature resistance	by use of high temperature resistant materials and components	

NK1





Diameter d	10,0 mm
Installation height h	from 3,4 mm
Length of the connection pins	14,0 mm /

Nominal switching temperature (NST) in 5 °C increments		60 °C - 200 °C	
Tolerance (standard)		±5 K	
Reverse switch temperature (RST) below NST (defined RST is possible at the customer's request)	UL VDE	-35 K±15 K ≥ 35 °C	
Installation height		from 3,4 mm	
Diameter		10,0 mm	
Length of the connection pins	14,0 mm / 20,0 mm		
Resistance to impregnation *	suitable		
Suitable for installation in protection class			
Pressure resistance to the switch housing *		450 N	
Standard connection	Connecting wire with $d = 0.5$ mm		
Available approvals (please state)	IEC; ENEC; VDE; UL; CQC		
Operational voltage range AC/DC	up until 500 V AC / 14 V DC		
Rated voltage AC	250 V (VDE) 277 V (UL)		
Rated current AC $\cos \varphi = 1.0$ /cycles	2,5 A / 10.000		
Rated current AC $\cos \varphi = 0.6$ /cycles	1,6 A / 10.000		
Max. switching current AC $\cos \varphi = 1.0$ /cycles	6,3 A / 3.000 7,5 A / 300		
Rated current AC $\cos \varphi = 0.4/\text{cycles}$		1,8 A / 10.000	
Max. switching current AC $\cos \varphi = 0.4/\text{cycles}$	7,2 A / 1.000		
Rated voltage DC		12 V	
Max. switching current DC/cycles	40,0 A / 10.000		
Total bounce time		< 1 ms	
Contact resistance (according to MIL-STD. R5757)		≤ 50 mΩ	
Vibration resistance at 10 60 Hz		100 m/s ²	

Type: Normally closed; resets automatically; with a connection wire; partially insulated in a plastic cap

Ordering example: NK1 - 125. 05 0020/ 0020 Type / version NST[°C] -Tolerance [K]

Lead lengths [mm]

More varieties of the type series K1:

- CK1 with or without epoxy; without insulation
- LK1 fully insulated in a screw on housing; with epoxy; with connector
- SK1 with connector cables; with or without epoxy; insulation: Mylar®-Nomex®
- CK1 Pin with pins; with epoxy; without insulation

Marking example:



Trade mark -Type / version — NST [°C]. Tolerance [K] — **125.05**

www.thermik.de/data/LK1 www.thermik.de/data/SK1