



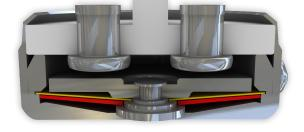
DATASHEET Thermal Protector SY6

Type series Y6











Construction and function

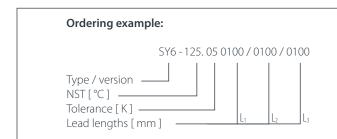
Switchgear consisting of a mobile and circumferential contact bridge (1), a contact bearing pin (2), a spring snap-in disc (3) and a bimetallic disc (4) which is riveted into one another, undetachable and fixed in a positive lock and self-aligning between the floor of a conductive housing (5) and an insulating ceramic bearing (6) with two integrated stationary contacts (7) as electrodes. At the same time, the switchgear is supported by the spring snap-in disc (3) with the contact bridge (1) acting as a transfer element for electric current which is held between a supporting collar and a circumferential ring. As such, the bimetallic disc (4) underlying it, that is also stuck out from the contact bearing pin (2), can continuously work (exposed) by mechanical loads without the contact pressure defined by the spring snap-in disc (3) diminishing. As soon as the bimetallic disc (4) reaches its rated switching temperature, it effectively springs against the throw force of the spring snap-in disc (3) into its inverted position. The contacts are abruptly opened. The temperature will now fall. The bimetallic disc (4) will only snap back upon reaching a defined reset temperature and the contacts will be abruptly closed again. As the contact bearing pin (2) is appropriately dimensioned, an easy, circular rotation of the circle-shaped contact bridge (1) is enabled with every switch so that transfer resistances remain constantly below the minimum limit after many switch cycles and the long term stability is sustained even under high levels of stress. Through an additional outer connection to the switch housing, the Thermal protectors can be operated in a threephase arrangement. In this case the current flow is interrupted during operation through each phase.

Features:

Compact design with high pressure stability

For star connection	to use without any relay
Quick response sensitivity	featured by the metal housing and small protector mass
Excellent long term performance	due to fine silver contacts. Reproducible switching temperature values due to tempered, mechanically and electrically unstressed bimetallic disc
Very short bounce times	< 1 ms
Instantaneous switching	with always constant contact pressure up to the nominal switching point, resulting in low contact stress
Temperature resistance	by use of high temperature resistant materials and components

SY6	Type: Three-pole (normally closed) for three phase AC current use in the star point; res	ets automatically; with epoxy; insulation: Mylar®-Nomex®
1:1	Nominal switching temperature (NST) in 5 °C increments	70 °C - 200 °C
, , , , , , , , , , , , , , , , , , ,	Tolerance (standard)	±5 K
тне вык тне вык	Reverse switch temperature (RST) below NST (defined RST is possible at the customer's request)	UL -35 K±15 K VDE ≥ 35 °C
ממ מ	Installation height	from 6,7 mm
	Diameter	9,4 mm
	Length of the insulation cap	16,0 mm
16,0 mm	Resistance to impregnation *	suitable
thermik 8Y6 155.05	Suitable for installation in protection class	l + II
	Pressure resistance to the switch housing *	600 N
9,4 mm 6,7 mm	Standard connection	Lead wire 0,5 mm² / AWG20
	Available approvals (please state)	UL; CSA; CQC
	Operational voltage range AC	up until 440 V
	Rated voltage AC	3x 400 V 50/60 Hz
	Rated current AC $\cos \varphi = 1.0$ /cycles	2,5 A / 10.000
	Max. switching current AC $\cos \varphi = 1.0$ /cycles	6,3 A / 3.000
	High voltage resistance	2,0 kV
	Total bounce time	< 1 ms
	Contact resistance (according to MIL-STD. R5757)	≤ 50 mΩ
	Vibration resistance at 10 60 Hz	100 m/s ²
▼ d h	phase 1 windings	phase 2
	contacts	TP type Y6
Installation height h from 6,7 mm	contact-bridge	
Diameter d 9,4 mm		
Length of the 16,0 mm insulation cap l	phase 3	



Marking example: Trade mark — thermik Type / version — SY6 NST [°C]. Tolerance [K] — 125.05

More varieties of the type series Y6:

• CY6 – resets automatically; with epoxy; without insulation

www.thermik.de/data/CY6